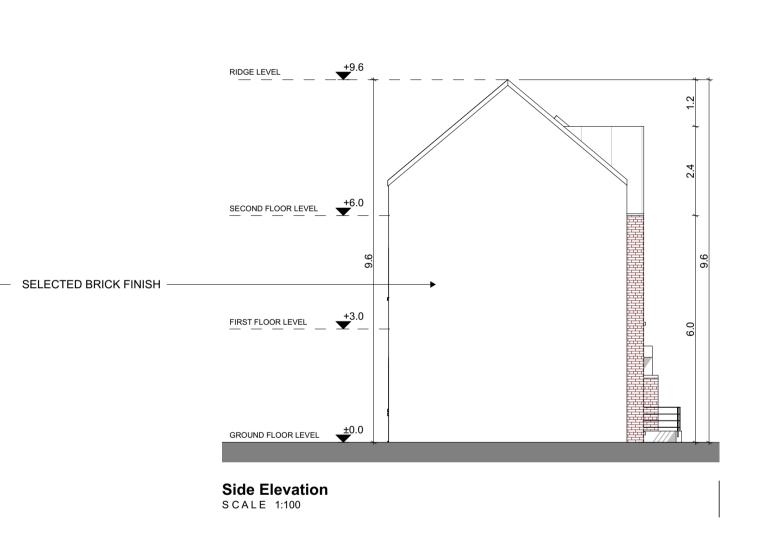
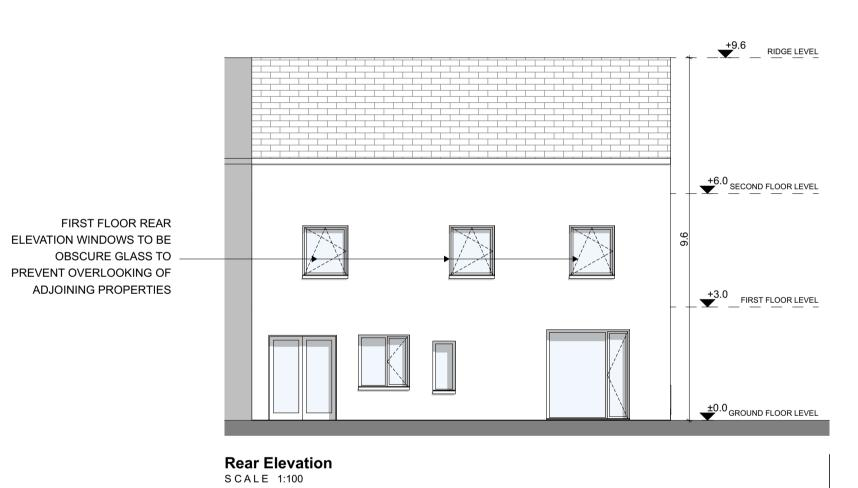


**GFA:** 60.0 m<sup>2</sup>



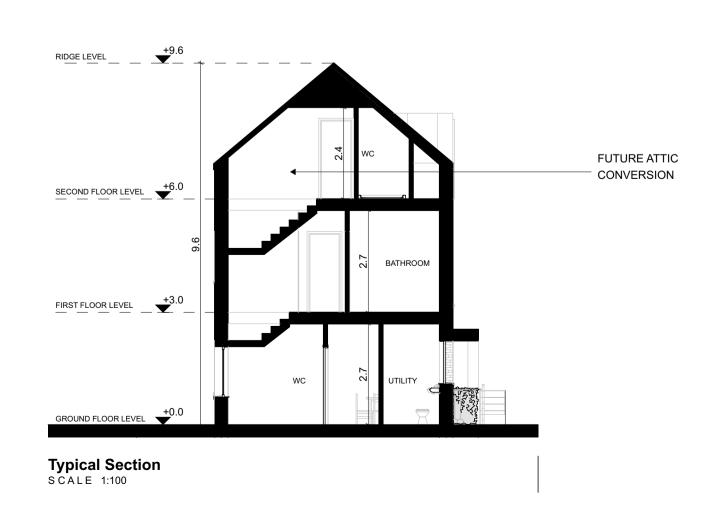


House Type - E-O - Gross Internal Area			
Area Type	Proposed Area	DoHPCLG Area Min.	
Ground Floor	60.0 m <sup>2</sup>		
First Floor	60.0 m <sup>2</sup>		
Grand Total	120.0 m <sup>2</sup>	92.0 m <sup>2</sup>	

House Type - E-O - Space Provision & Room Sizes			
Area Type	Proposed Area	DoHPCLG Area Min.	
Aggregate Bedroom Area	35.6 m <sup>2</sup>	32 m <sup>2</sup>	
Aggregate Living Area	45.2 m <sup>2</sup>	34 m <sup>2</sup>	
Main Living Area	22.3 m <sup>2</sup>	13.0 m <sup>2</sup>	

House Type - E-O - Storage Provision				
Area Type	Proposed Area	DoHPCLG Area Min.		
Storage	6.9 m <sup>2</sup>	5.0 m <sup>2</sup>		
	1	1		

Refer to Site Plan for:	- Finished floor levels to survey datum
	- Orientation
	<ul> <li>Handing of type for each unit</li> </ul>



FOR ORIENTATION AND HANDING PLEASE REFER TO SITE PLAN



## Notes

Do not scale from this drawing. Use figured dimensions only. All errors and omissions to be reported to the Architect.

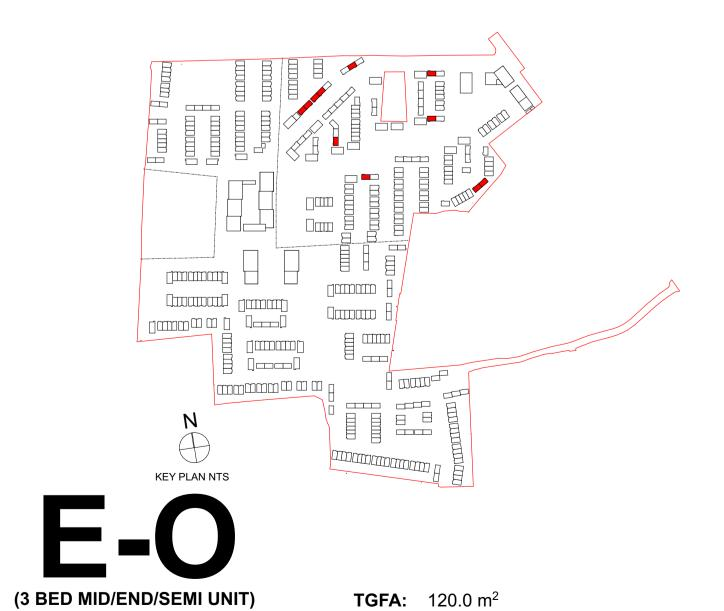
This drawing is to be read in conjunction with relevant consultant's drawings.

All dimensions are in millimetres and all levels are in meters to match Datums unless otherwise noted.

This drawing is for planning purposes only and not for construction.

This drawing or design may not be reproduced without permission.

NOTES ON FINISHES:	
ROOF:	TO BE FINISHED IN SLATE OR CONCRETE ROOF TILES IN SELECTED COLOUR OR SIMILAR APPROVED
DORMER:	DORMER WINDOWS TO BE FINISHED IN METAL ZINC CLADDING IN SELECTED COLOUR OR SIMILAR APPROVED
WALLS:	SELECTED CLAY BRICKWORK WHERE INDICATED OTHERWISE SELECTED SELF-COLOURED RENDER
JOINERY:	ALL WINDOWS AND DOORS, FRAMES AND LEAFS TO BE ALUMINIUM POWDER COATED TO APPROVED COLOUR OR UPVC OR PAINTED TIMBER TO APPROVED COLOUR. OBSCURE GLAZING WHERE INDICATED TO SENSITIVE WINDOWS.
RAINWATER GOODS:	GUTTERS, DOWNPIPES AND FIXINGS TO BE uPVC OR ALUMINIUM POWDER COATED TO SELECTED COLOUR TO MATCH ROOF SLATES.



RIA	I Planning Application	DAVEY -	
DAVEY+SMITH ARCHITECTS   13 SEAPOINT BUILDING, 44/45 CLONTARF ROAD, CLONTARF, DUBLIN 3   PH: 01 2447638   EMAIL: info@davey-smith.com   WEB: www.d			.davey-smith.com Scale: 1:100
Project:	,		Job No: D2101   Series: Planning   Date: 31/08/2022
Drawing Nam	e: Type E-O - Proposed Floor Plans, Elevations and	Section	Status: Planning

THIS DRAWING TO BE READ IN CONJUNCTION WITH RELEVANT CONSULTANTS DRAWINGS - NOTIFY ARCHITECTS OF ANY DISCREPANCIES - CHECK DIMENSIONS ON-SITE - USE FIGURE DIMENSIONS ONLY - COPYRIGHT RESERVED FOR DAVEY & SMITH ARCHITECTS LTD.